
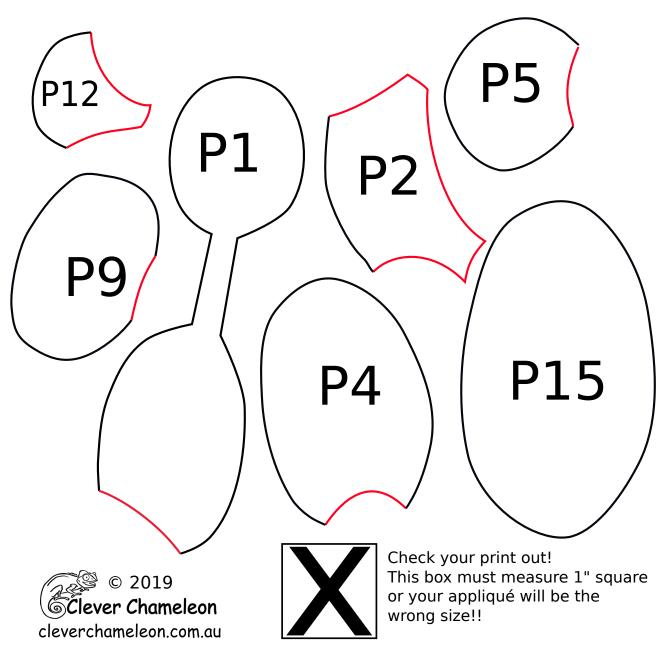


Love with a Twist BOM Block 1A Pretty Poodle



Appliqué Templates: Poodle Balloon

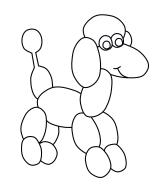
page 1 of 3, pieces are already reversed for tracing



Love with a Twist quilt series designed by Dione Gardner-Stephen Downloaded from www.cleverchameleon.com.au/balloon-poodle/ Full assembly instructions also available at Clever Chameleon. Please be copyright respectful and share the link not the pattern.

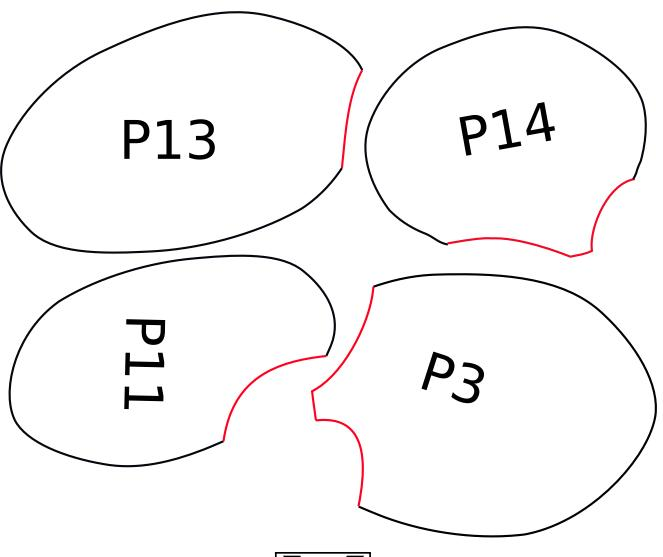


Love with a Twist BOM Block 1A Pretty Poodle



Appliqué Templates: Poodle Balloon

page 2 of 3, pieces are already reversed for tracing





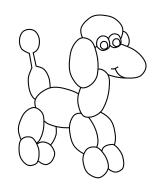


Check your print out! This box must measure 1" square or your appliqué will be the wrong size!!

Love with a Twist quilt series designed by Dione Gardner-Stephen Downloaded from www.cleverchameleon.com.au/balloon-poodle/ Full assembly instructions also available at Clever Chameleon. Please be copyright respectful and share the link not the pattern.

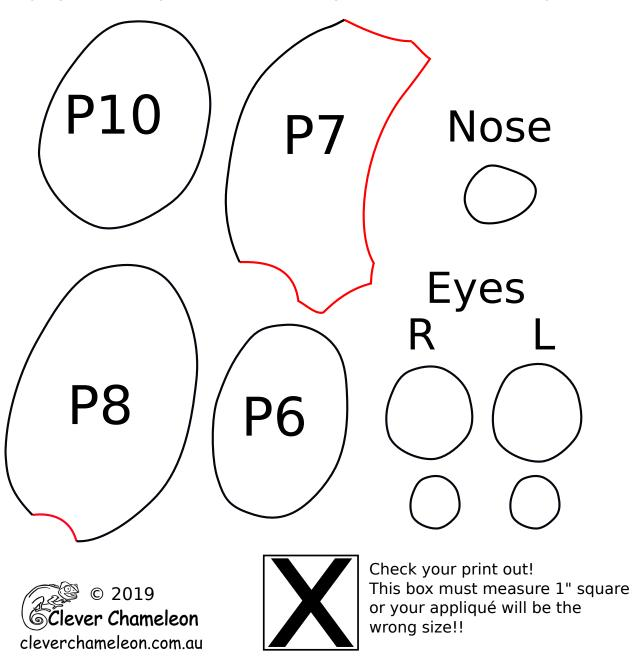


Love with a Twist BOM Block 1A Pretty Poodle



Appliqué Templates: Poodle Balloon

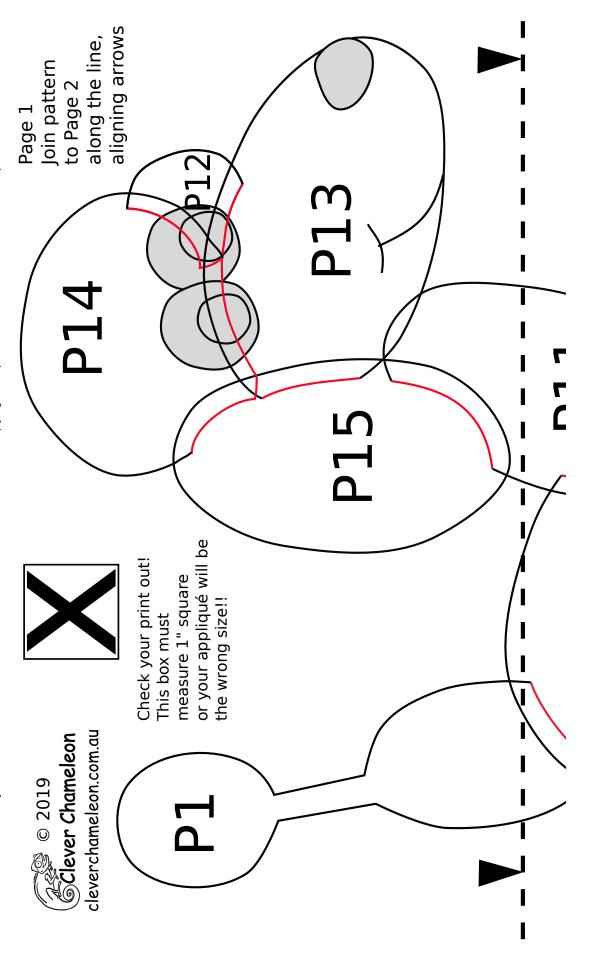
page 3 of 3, pieces are already reversed for tracing

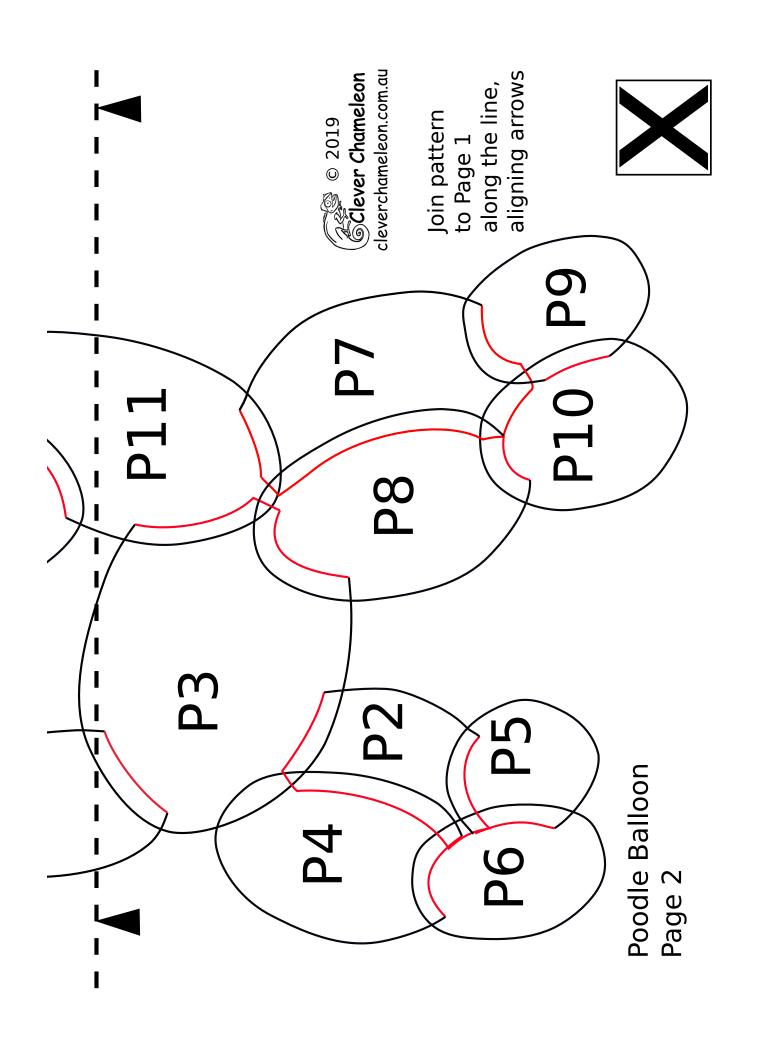


Love with a Twist quilt series designed by Dione Gardner-Stephen Downloaded from www.cleverchameleon.com.au/balloon-poodle/ Full assembly instructions also available at Clever Chameleon. Please be copyright respectful and share the link not the pattern.

Love with a Twist BOM Block 1A: Pretty Poodle Appliqué Layout Guide: Poodle Balloon

Love with a Twist quilt series designed by Dione Gardner-Stephen. Downloaded from www.cleverchameleon.com.au/balloon-poodle/ Full assembly instructions also available at Clever Chameleon. Please be copyright respectful and share the link not the pattern.





.